

EW/Sec/2022/212

November 9, 2022

tional Stock Exchange of India Limited
change Plaza,
ndra Kurla Complex, Bandra (E),
umbai – 400 051.
mbol: EDELWEISS

Dear Sir/Madam,

Sub: Investor Presentation

Please find attached the Earnings Update in Indian Rupees for the period ended September 30, 2022.

Kindly take the same on record.

Thanking you,

Yours faithfully, For Edelweiss Financial Services Limited

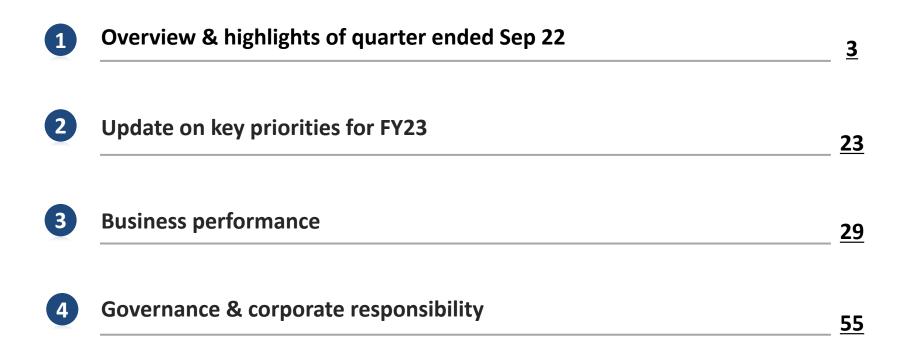
Tarun Khurana Company Secretary Encl.: a/a



Edelweiss Financial Services Limited

Earnings update – Quarter ended Sep 22





Addendum – Update on Wealth Management



Overview & Highlights

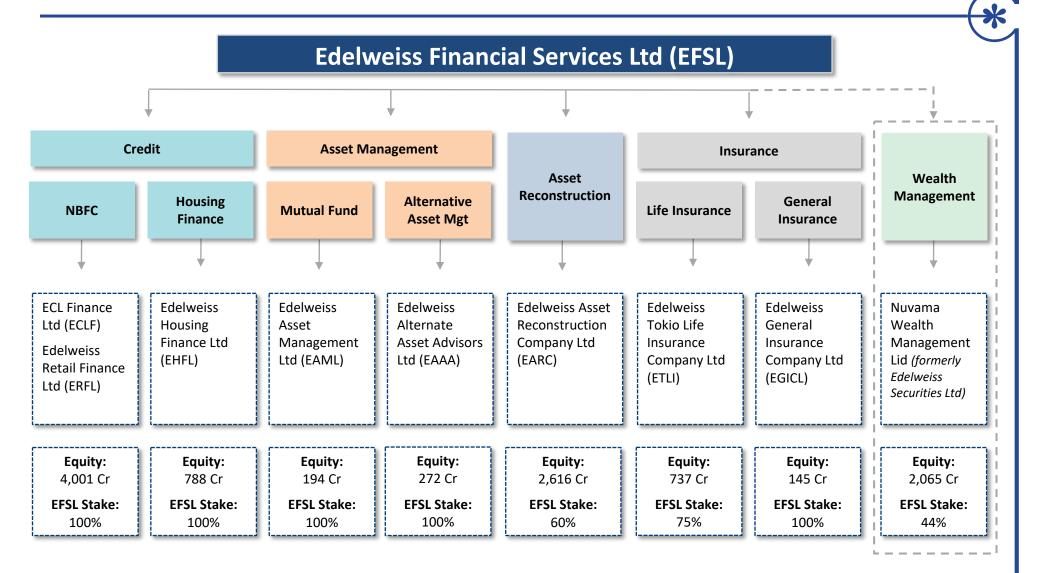
Quarter ended Sep 22



Net Worth	Ex-Insurance PAT	BVPS
INR 8,419 Cr	INR 133 Cr	INR 72
		(FV ₹1)

Liquidity	Customer Assets
INR 5,350 Cr	INR 3,90,200 Cr

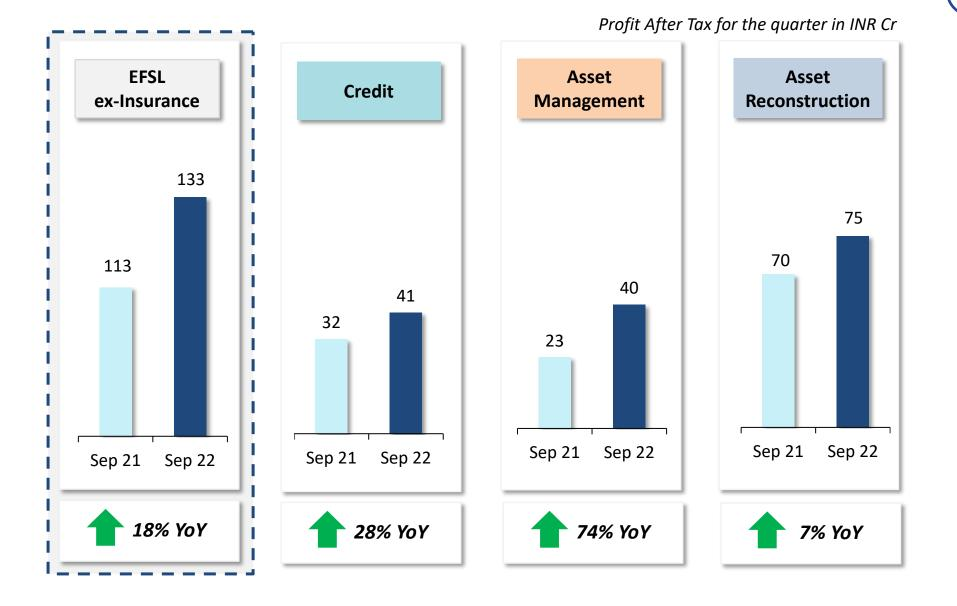
We are a diversified company across eight businesses



Performance overview – quarter ended Sep 22

1	Healthy profitability across businesses; ex-insurance and consol PAT higher by 18% YoY	Slide <u>7 - 10</u>
2	Strong growth in key businesses - Alternatives AUM crosses INR 40,000 Cr; GI GWP increases ~70% YoY, GDPI growth rate is 2 nd highest in the industry	Slide <u>11-12</u>
3	Customer growth driven by innovative products and synergistic partnerships	Slide <u>13 - 15</u>
4	Strong balance sheet with well-capitalized businesses	Slide <u>16 - 22</u>
5	On track on our key priorities for the year	Slide <u>23 - 28</u>

1 Healthy profitability across businesses



1 Consolidated PAT grows at 18% YoY

		INR Cr
Business	Sep 22	Sep 21
NBFC	35	16
Housing Finance	6	16
Mutual Fund	8	11
Alternatives Asset Management	32	12
]
Asset Reconstruction	75	70
Life Insurance	(47)	(50)
	(47)	(59)
General Insurance	(35)	(26)
EFSL share in Wealth Management	37	36
BMU & Corporate	(35)	(11)
(Less) Minority shareholders' PAT	9	8
EFSL Consolidated PAT (Post MI)	67	57
EFSL Ex-Insurance PAT (Post MI)	133	113

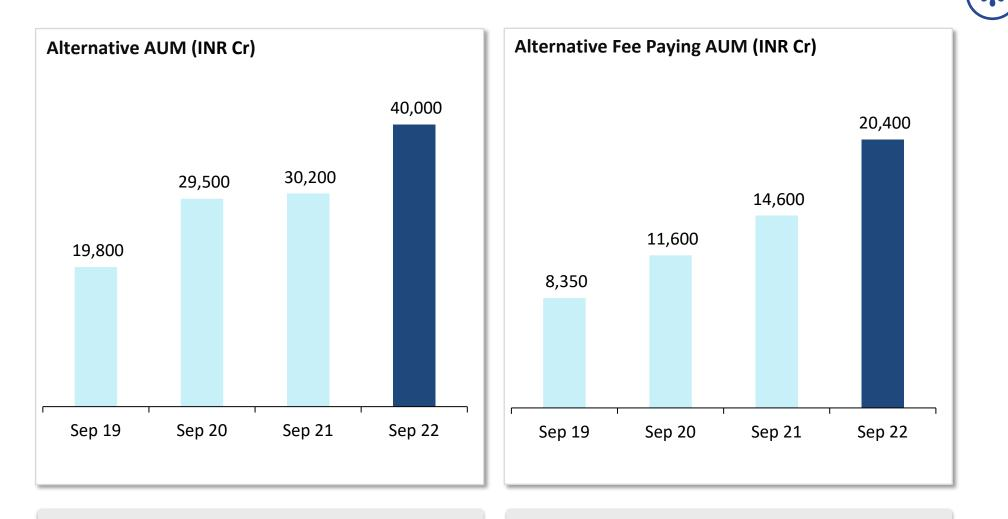
EFSL Consolidated PAT (Post MI) includes impact of increased stake in Life Insurance business

1 Strong operating performance (1)

NBFC	 Focus on asset light model with steady disbursals with CBI and IDFC first bank; in advanced conversations with two other leading banks Wholesale recoveries of INR 1,700 Cr in the half year
Housing Finance	 Awarded with Best Risk Management initiative & Best Data Analytics HFC of the year at India NBFC Summit & Awards 2022 GNPA at 2.53%, improved from 3.41% YoY. Collection efficiency at 99% for Sep 22
Mutual Fund	 Fastest growing amongst the top 15 AMCs in the industry with AUM at INR 92,000 Cr; up 30% YoY Equity AUM grew 27% YoY to INR 21,000 Cr; quarterly net equity inflows of INR 1,000 Cr
Alternative Asset Management	 AUM crossed INR 40,000 Cr, grew 32% YoY and FPAUM grew 40% YoY Raised AUM of INR 7,500 Cr in the half year

Asset Reconstruction	 Steady quarterly recoveries of INR 1,577 Cr; of which 15% was from retail portfolio Capital employed in retail assets increased by 32% YoY
Life Insurance	 Individual APE growing at a 5-year CAGR of 19% against industry growth of 10% Awarded with Excellence in CX 2022 at the Economic Times CX Summit
General Insurance	 2nd highest GDPI growth in the industry of 70% YoY; against industry growth of 10% First Insurance Company to have successfully integrated with Ayushman Bharat Digital Mission (ABDM)
Wealth Management	 AuA grew 22% YoY and 7% QoQ; net new money of INR 2,490 Cr in the quarter Private Wealth awarded "Best for Family Offices in India" by Asia Money for the 5th consecutive time

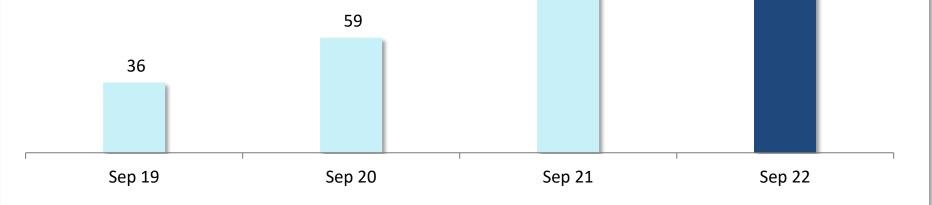
2 Alternatives AUM crosses INR 40,000 Cr



AUM more than doubled in three years

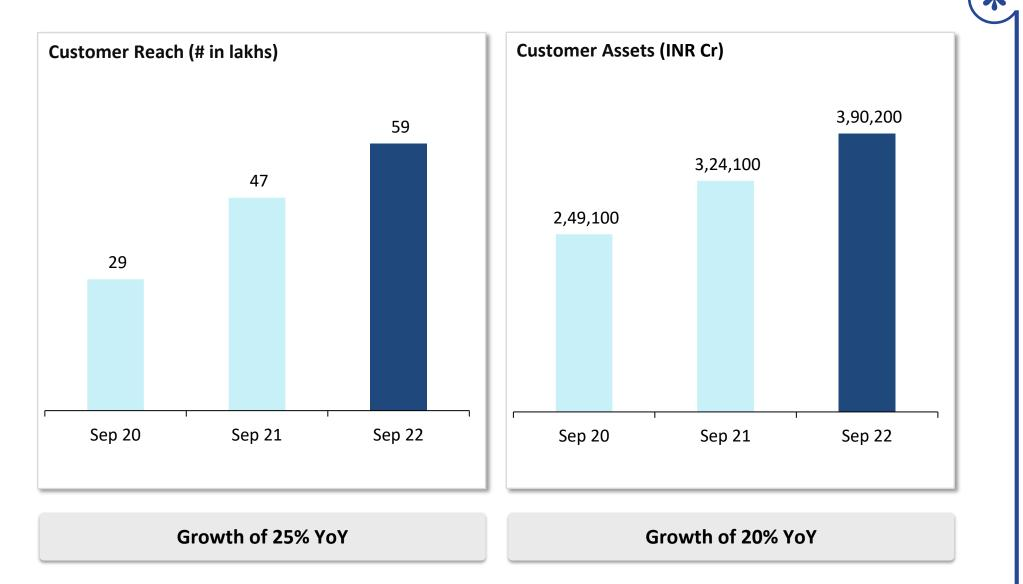
Fee-Paying AUM is 2.5x over Sep 19

General Insurance GWP increases 70% YoY GI Gross written premium (INR Cr)



GWP growing at a 3-year CAGR of 65%

3 Robust growth in customer franchise continues



3 Driven by innovative products

Products launched during the half year

Mutual Funds


- Edelweiss Focused Equity Fund
- Edelweiss Gold and Silver ETF Fund of Fund
- Edelweiss Crisil IBX 50:50 Gilt Plus SDL Apr 2037 Index Fund

Life Insurance

- Edelweiss Tokio Flexi Savings Plan
- Edelweiss Tokio Guaranteed Savings Star

General Insurance

• Switch 2.0 - India's first 'Pay as you drive and pay how you drive' motor Insurance



3 And synergistic partnerships

New partnerships in General Insurance

- Maruti Insurance Broking
- Repco Home Finance





Quarterly update on asset light co-lending

- Ongoing CLM disbursals with State Bank of India, Standard Chartered Bank, IDFC Bank and Central Bank of India
- Securitization and direct assignment transactions concluded with DMI Housing Finance, Aditya Birla Finance

Partner ecosystem for Credit and Insurance



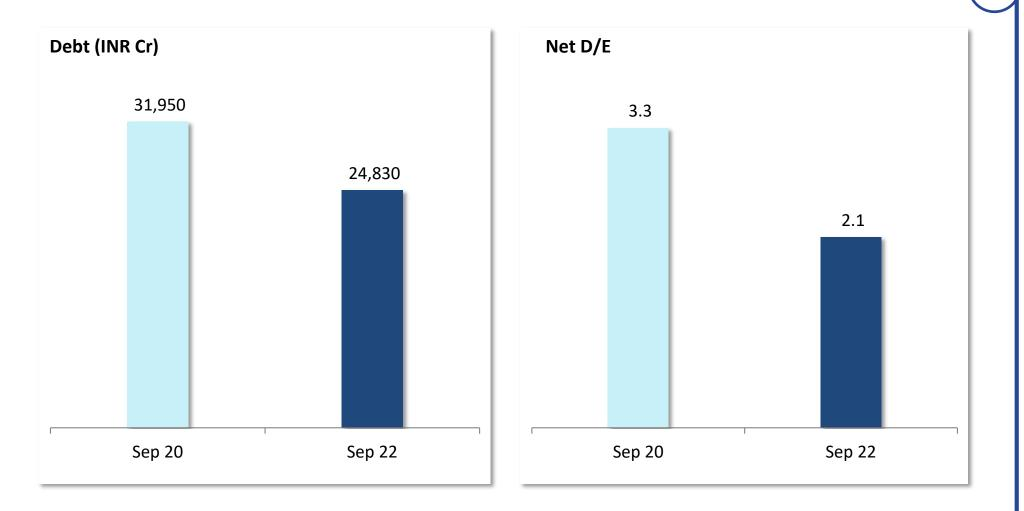
Debt reduced by ~INR 7,100 Cr over last 2 years

Credit assets are conservatively provided

Comfortable liquidity of INR 5,350 Cr at 22% of debt

Strong capitalization across businesses

4 Debt reduced by ~INR 7,100 Cr over last 2 years



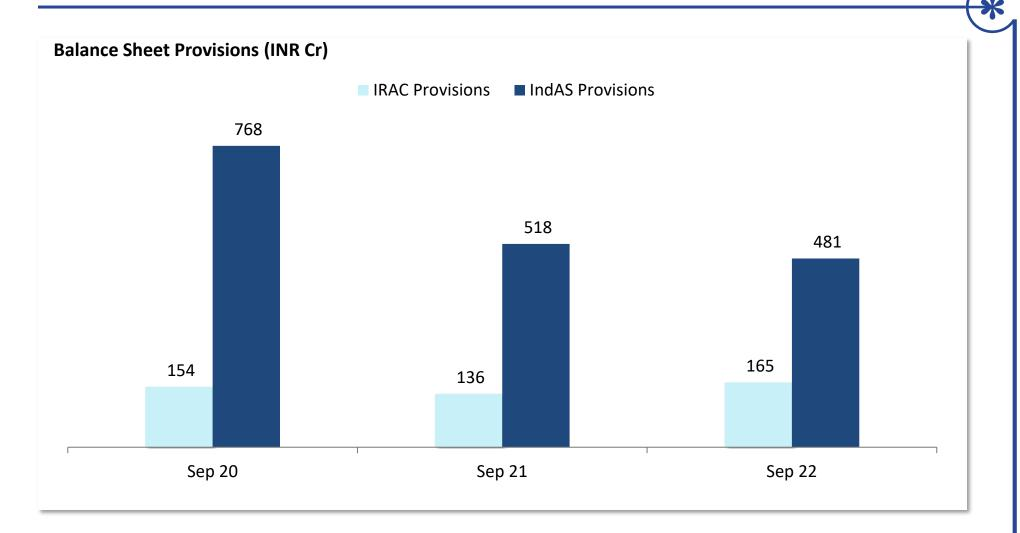
Debt reduction expected to continue at the same pace given our asset light strategy

4 Debt distribution across businesses

Debt (INR Cr)

Business	Sep 22
NBFC	9,220
Housing Finance	1,930
Alternatives	135
Asset Reconstruction	2,980
Wealth Management	4,930
BMU & Corporate	5,635
Gross Debt	24,830
(Less) Available liquidity	5,350
Net Debt	19,480

4 Credit assets are conservatively provided for



We have consistently provided for higher than IRAC norms

Cash flow plan

INR	Cr
-----	----

Opening Available Liquidity (A)	5,350
Inflows	
Expected Inflows	10,600
Fresh Borrowings	4,600
Total Inflows (B)	15,200

Outflows	
Repayments	11,600
Disbursements	3,300
Total Outflows (C)	14,900

Closing Available Liquidity (A+B-C)	5,650
-------------------------------------	-------

4 Assets in each tenor range adequately cover liabilities

INR Cr

*



Businesses	Metric	Value
NBFC	Capital Adequacy	34.1%
Housing Finance	Capital Adequacy	35.8%
Asset Reconstruction	Capital Adequacy	43.6%
Life Insurance	Solvency Ratio	211%
General Insurance	Solvency Ratio	165%



Update on Key Priorities for FY23

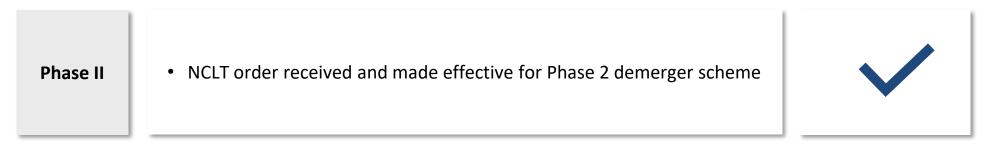


Listing EWM and value unlocking for shareholders

Create and enhance value through scale-up of the Asset Management and Insurance businesses

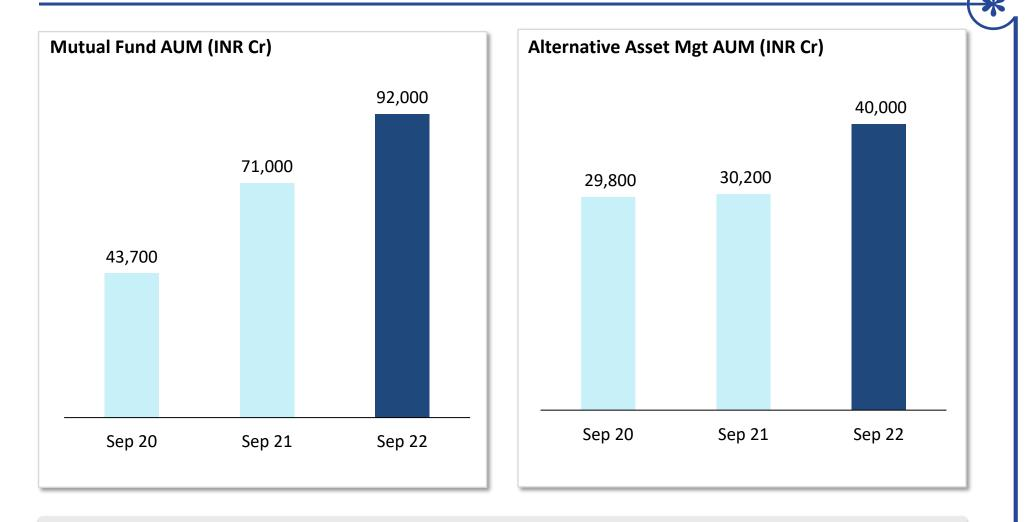
Steady reduction of wholesale loan assets

Phase I	 PAG's strategic investment in Edelweiss Wealth Management 	



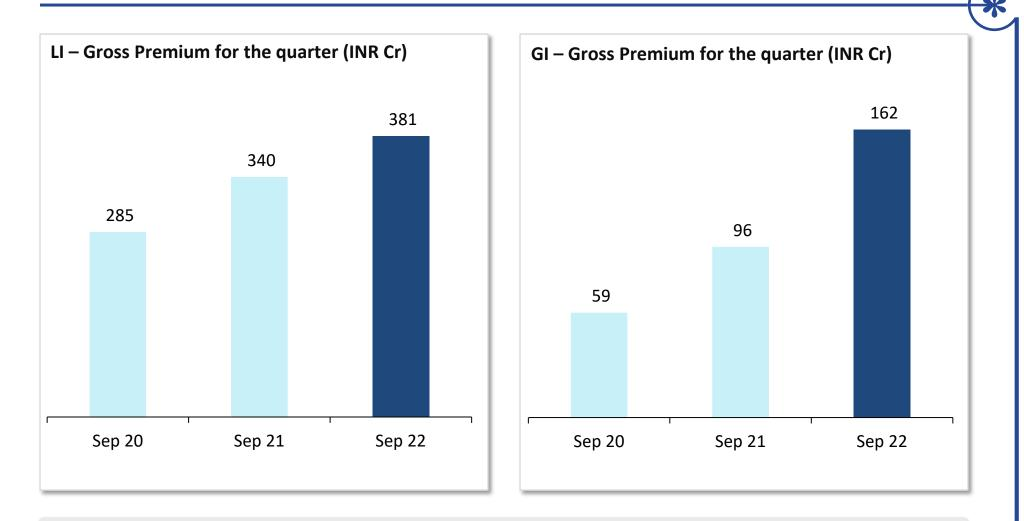
	 Solicit share entitlement report and fairness opinion 	Completed
Phase III	Demerger completion	Expected by Jan 23
	 Edelweiss Securities Limited (ESL*) listing 	Expected by Mar 23

5 Asset Management AUM has grown by 30% YoY



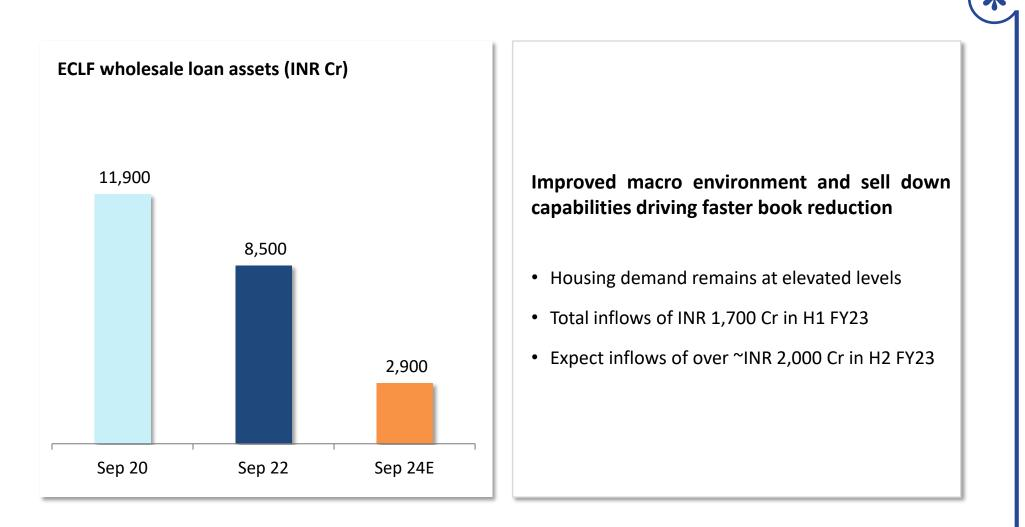
MF Equity AUM has growth 27% YoY and Alternatives FPAUM has grown 40% YoY

5 Strong premium growth in insurance businesses



YoY premium growth at 12% for LI and 68% for GI

5 Wholesale loan assets reduced by ~30% over past 2 years



Reduction of ~65% of loan assets in next 2 years to be aided by strong investor demand



Business Performance

Credit



Quarter ended Sep 22

Equity	AUM	Profit After Tax
INR 4,789 Cr	~INR 15,400 Cr	INR 41 Cr

Credit

NBFC: Business performance snapshot

Key Metrics for the quarter		Business Update
🚔 Equity (INR Cr)	4,001	 Focus continues on asset light business model
🎾 AUM (INR Cr)	11,230	 Steady disbursal under CLM program with Central Bank of India; first NBFC to get approval for business loan products under CLM
😂 Capital Adequacy	34.1%	 Disbursals initiated with IDFC First bank GNPA at 2.72% with total provision cover of 270%
Net D/E	2.0x	 Inflows of INR 1,700 Cr from wholesale book in H1. Expect inflows of over ~INR 2,000 Cr in H2 FY23
Liquidity (INR Cr)	1,250	

NBFC

NBFC: Financial performance snapshot

		INR Cr
For the quarter ended	Sep 22	Sep 21
Credit Assets	10,761	13,705
Gross Loan book	5,934	8,614
Equity	4,001	3,850
Gross Revenue	397	472
Net Revenue	121	88
Opex	68	91
Credit Cost	11	(18)
Profit After Tax	35	16
GNPA	2.72%	2.63%
NNPA	1.90%	2.13%
Total Provision Cover	270%	204%

NBFC

Housing Finance: Business performance snapshot

Key Metrics for the quarter		Business Update
Equity (INR Cr)	788	 Focus on Asset Light Ongoing CLM dis Standard Charte
🏂 AUM (INR Cr)	4,154	 Securitization an concluded with I
Sapital Adequacy	35.8%	 Finance Portfolio continues GNPA at 2.52%;
Net D/E سم	2.0x	Quarterly collectAwarded with Best
Liquidity (INR Cr)	382	Analytics HFC of the 2022

- ht Business Model:
 - isbursals with State Bank of India, ered Bank
 - nd direct assignment transactions DMI Housing Finance, Aditya Birla
- to strengthen
 - improved from 3.41% YoY
 - ction efficiency at 99%
- Risk Management initiative & Best Data e year at India NBFC Summit & Awards

Housing Finance

Housing Finance

Housing Finance: Financial performance snapshot


		INR Cr
For the quarter ended	Sep 22	Sep 21
Credit Assets	3,251	3,755
Gross Loan book	3,036	3,544
Equity	788	766
Gross Revenue	112	135
Net Revenue	41	50
Opex	32	27
Credit Cost	1	4
Profit After Tax	6	16
GNPA	2.52%	3.41%
NNPA	1.99%	2.95%
Total Provision Cover	61%	51%



Business Performance

Asset Management





Fee Income

INR 115 Cr

Mutual Fund

Mutual Fund: Business performance snapshot

Key Metrics for the quarte	r	Business Update
equity (INR Cr)	194	 Fastest growing amongst the top 15 AMCs in the industry Net inflows of INR 3,020 for the quarter with total net inflows of INR 9,000 Cr for the half year
Saum (INR Cr)	92,000	 Equity AUM grew by 27% YoY to INR 21,000 Cr; net equity inflows of INR 1,000 Cr in the quarter Amongst the top 10 AMCs in India in fixed income segment
>>>> Net New Money (INR Cr)	3,020	 Continued leadership in debt passive category with AUM crossing INR 60,300 Cr as on Sep 22 Retail folios grew by 32% YoY to 10.8 lakhs Launched first-of-its-kind Edelweiss Gold and Silver ETF
# Retail Folios	10.8 lakhs	Fund of Fund

Mutual Fund

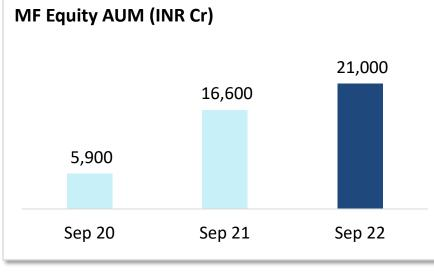
Mutual Fund: Financial performance snapshot

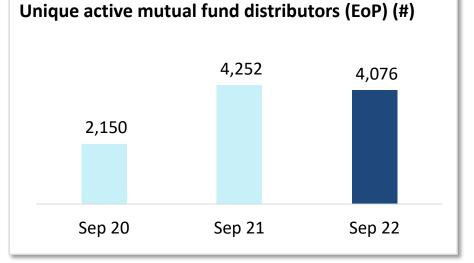
INR Cr

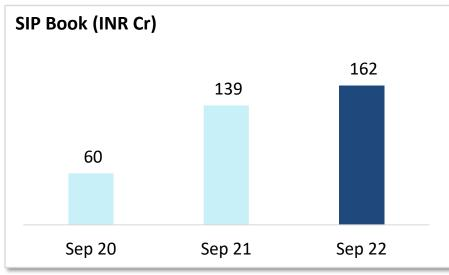
For the quarter ended	Sep 22	Sep 21
AUM	92,000	71,000
Net New Money	3,020	7,300
Equity	194	179
Revenue	48	44
Орех	40	33
Profit After Tax	8	11

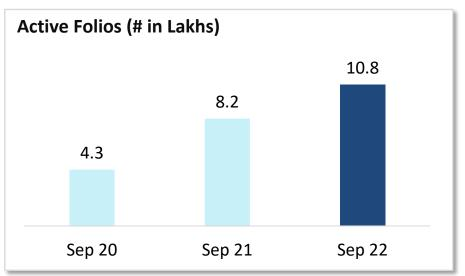
Mutual Fund

Consistent expansion of investor and partner reach









Alternative Asset Mgt: Business performance snapshot

Key Metrics for the quarter		Business Update	
Equity (INR Cr)	272	 AUM grew 32% YoY and FPAUM grew 40% YoY Raised AUM of INR 7,500 Cr in half year ended Sep 22 	
AUM (INR Cr)	40,000	• PAT for the quarter grew 1.6x YoY aided by growing annuity fee revenue due to higher FPAUM and the onset of operating leverage	
Fee Paying AUM (INR Cr)	20,400	 Continue to maintain dominant position in India Alternatives; upsizing by existing investors reflective of continued trust 	
Deployments (INR Cr)	1,350	 Robust response from domestic investors for Infrastructure Yield Fund – Series II and Special Situations ISAF – Series III Received CRISIL Fund Management Grading I, 'very strong' 	
Realisation (INR Cr)	2,225	standards in investment processes and management practices	
	Equity (INR Cr) AUM (INR Cr) Fee Paying AUM (INR Cr) Deployments (INR Cr) Realisation	Equity (INR Cr)272AUM (INR Cr)40,000Fee Paying AUM (INR Cr)20,400Deployments (INR Cr)1,350Realisation2,225	

Alternative Asset Mgt

Alternative Asset Mgt: Financial performance snapshot

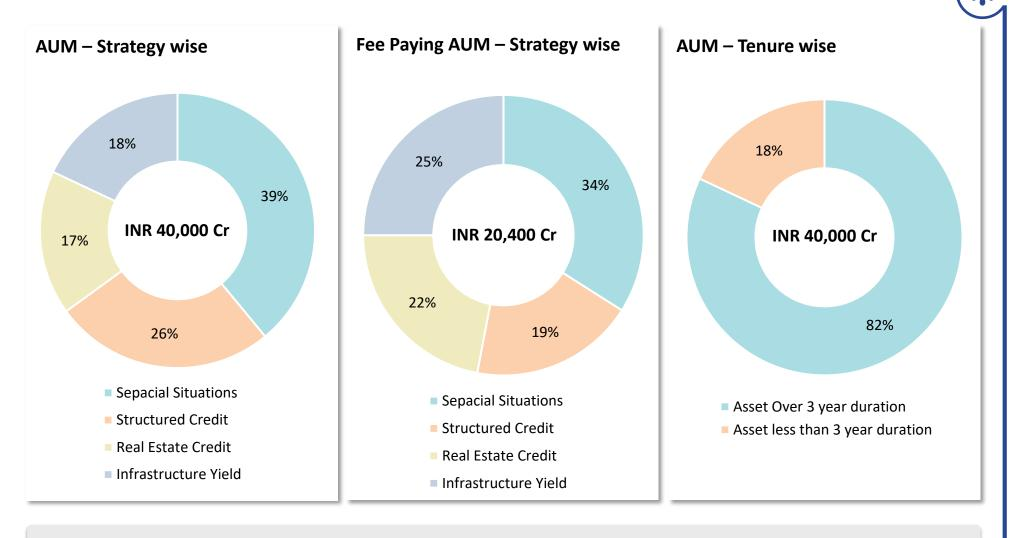
For the quarter ended Sep 21 Sep 22 30,200 AUM 40,000 14,600 Fee Paying AUM 20,400 174 Equity 272 Net Revenue 55 93 42 Opex 54 Profit After Tax 12 32

INR Cr

Alternative Asset Mgt

Alternative Asset Mgt

Alternative assets overview



AuM growth of ~18x over the past 7 years



Business Performance

Asset Reconstruction



Asset Reconstruction: Business performance snapshot

Key Metrics for the quarter		
🚔 Equity (INR Cr)	2,616	
₹ AUM (INR Cr)	38,000	
Capital employed (INR Cr)	5,190	
Recoveries (INR Cr)	1,577	
Net D/E	1.0x	
😂 Capital Adequacy	43.6%	

Business Update

- Robust recoveries of INR 3,328 Cr for the half year, of which 17% was from retail portfolio
- Deployed INR 288 Cr in the quarter and INR 763 Cr in the half year
- Capital employed in retail assets increased by 32% YoY; it's share increasing to 13% of total capital employed
- Well matched ALM across all durations

ARC

Asset Reconstruction: Financial performance snapshot

		INR Cr
For the quarter ended	Sep 22	Sep 21
AUM	38,000	42,800
Capital Employed	5,190	5,500
Wholesale assets	4,530	5,000
Retail assets	660	500
Equity	2,616	2,343
Gross Revenue	247	231
Opex	35	20
Profit After Tax	75	70
Edelweiss' share in PAT	45	42

ARC



Business Performance

Insurance



Insurance business	es at a glance		nsurance
Quarter ended Sep 22			
Gross Premium	Policies Issued	Customer Reach	_
INR 543 Cr	# 116,500	~40 lakhs	

Life Insurance

Life Insurance: Business performance snapshot

Key Metrics for the quarter		
\	Equity (INR Cr)	737
₹	Individual APE (INR Cr)	100
Lo	#Policies Issued	12,500
	AUM (INR Cr)	6,070
*	Solvency Ratio	211%
	13m Persistency	73%

Business Update

- Individual APE grew at a 5-year CAGR of 19% against industry growth at 10%
- Gross premium growth of 12% YoY to INR 381 Cr
- Launched Edelweiss Tokio Flexi Savings Plan in the quarter
- Traditional Par and Non-Par products constitute ~80% of product mix
- Number of advisors grew 13% YoY to 67,300
- Awarded with the Economic Times CX Summit -Excellence in CX 2022

Life Insurance: Financial performance snapshot

		INR Cr
For the quarter ended	Sep 22	Sep 21
Net Premium Income	372	332
Investment Income & Other Income	250	216
Total Income	622	548
Policy benefits & insurance policy liability	507	455
Other expenses	162	152
Profit After Tax	(47)	(59)
Edelweiss' share in PAT *	(31)	(30)

General Insurance: Business performance snapshot

Key Metrics for the quarte	r	Business Update
Equity (INR Cr)	145	 Strong GDPI growth of 70% YoY against industry growth of 10%; 2nd highest in entire industry for the quarter First Insurance Company to have successfully completed Appendence Rhemet Disite Mission integration
🎾 GWP (INR Cr)	162	 Ayushman Bharat Digital Mission integration First to launch telematics enabled "usage based" Insurance with Switch 2.0 – India's First 'Pay as you drive and pay how you drive' motor Insurance
#Policies Issued	104,000	 Added 'Pay as you drive' add-on feature under regular motor insurance policies Launched bespoke Motor Pricing and Underwriting
Solvency Ratio	165%	engine to enable dynamic pricing

General Insurance

General Insurance

General Insurance: Financial performance snapshot

		in with en
For the quarter ended	Sep 22	Sep 21
Net Premium Income	74	60
Investment Income & Other Income	22	12
Total Income	96	72
Policy benefits & insurance policy liability	62	59
Other expenses	69	39
Profit After Tax	(35)	(26)

INR Cr



Business Performance

Wealth



Wealth Management: Business performance snapshot

Key Metrics for the quarter		
😂 AUA (INR Cr)	2,20,200	
₹ LAS loan book (INR Cr)	3,100	
>>> Net New Money (INR Cr)	2,490	
#UHNI Clients	2,900	
#Affluent Clients	9,87,800	

Business Update

- Edelweiss Securities Limited transitioned to Nuvama Wealth Management limited; transition of other subsidiaries expected by quarter ended Dec 22
- AuA grew 22% YoY and 7% QoQ with net new money of ~INR 2,490 Cr for the quarter
- Strong 43% YoY growth in distribution income; revenue growth of 28% YoY
- LAS book grew 55% YoY to ~INR 3,100 Cr as on Sep 22
- Private Wealth awarded "Best for Family Offices in India" – 5th year in a row by Asia Money

Wealth Management: Financial performance snapshot

INR Cr

For the quarter ended	Sep 22	Sep 21
AUA	220,200	1,80,100
Equity	2,065	1,716
Gross Revenue	566	443
Net Revenue	464	383
Орех	351	273
Profit After Tax	85	93
Edelweiss' share in PAT *	37	36



Governance & Corporate Responsibility



8 Member Board with 4 Independent Directors



Mr. Ashok Kini

Independent Director

- Former Managing Director (National Banking Group) State Bank of India
- Served as an advisor to the Thorat Committee on Financial Inclusion at RBI
- 35 years of banking experience



Dr. Ashima Goyal

Independent Director

- Professor at Indira Gandhi Institute of Development Research
- Specialist in open economy macroeconomics, international finance, institutional and development economics
- Served as a Part-time member of Economic Advisory Council to the Prime Minister
- Serves as Member of Monetary Policy Committee, RBI



Mr. Biswamohan Mahapatra

Independent Director

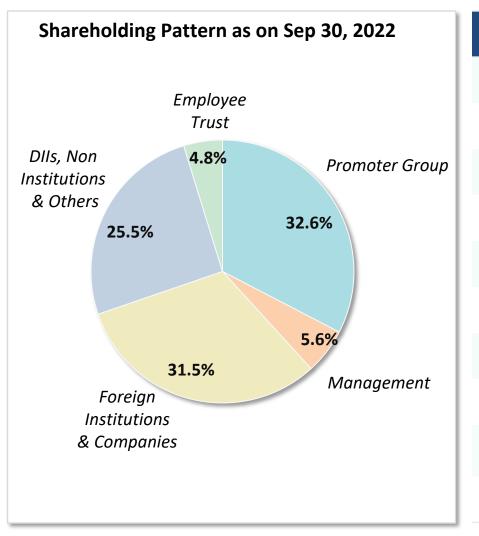
- Non Executive Chairman for NPCI
- Former RBI Executive Director, chaired various committees of RBI
- Handled varied areas of banking regulations, policy and supervision



Mr. Shiva Kumar Independent Director

- Served as Deputy Managing Director at State Bank of India
- Former Managing Director of State Bank of Bikaner & Jaipur (now merged with the State Bank of India)
- Served as representative of Associate Banks on the Managing Committee of Indian Banks' Association.
- Received the 'Business Leadership Award' from the Institute of Public Enterprises

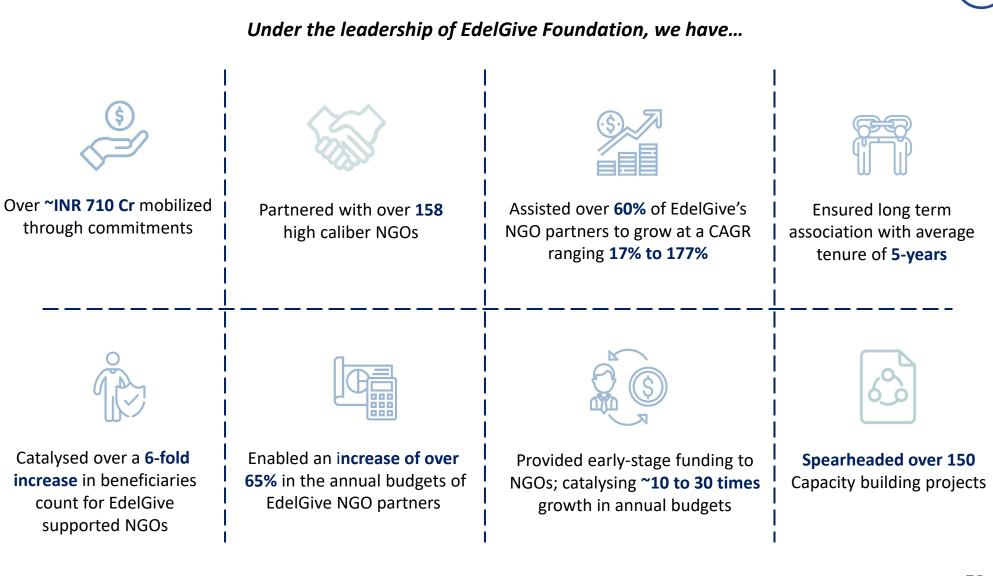
Significant institutional ownership



	Key Shareholders above 1%	Percent
1	Pabrai Investment Funds	8.0%
2	BIH SA	5.1%
3	Baron Asset Management	4.3%
4	TIAA CREF funds	4.3%
5	LIC	2.6%
6	Vanguard Group	2.2%
7	Flowering Tree Investment Management	1.7%
8	Rakesh & Rekha Jhunjhunwala	1.6%
9	Barclays	1.0%
10	Blackrock	1.0%

~43% owned by Edelweiss management and employees

Our contribution to building a more sustainable tomorrow



Our investment in communities

			()	
\bigcirc	EdelGive Foundation's commitment to investing in communities			
92 Districts across 12 States	Quality Education	Sustainable Livelihoods	Women Empowerment	
	20 lakh children impacted	64,000 Individuals trained	2 lakh women supported	
INR 54 Cr	31,000 schools reached	1,300 watershed structures	8,000 grassroots leaders	
Committed (inclusive of INR ~37 Cr	72,200 teachers trained	repaired/built	5,000 Survivors Rehabilitated	
delweiss CSR contribution)	INR 12 Cr committed up to Q2	INR 10 Cr committed up to Q2	INR 12 Cr committed up to Q2	
30	8 NGOs supported	11 NGOs supported	11 NGOs supported	
NGO Partners				
\$	 GROW Fund: INR 100 Cr fund for sustainability and financial resilience of grassroots NGOs. First domain of central capacity building training sessions on technology completed with average 			
21 Co-funded Grants	21 attendance of 98% and average rating of 4.6 out of 5 for session relevance			
Co-funded Grants	Employee engagement			
Ċ	 148 employees participated in 3 activities spending a total of 87 hours Unlimited Umang won the Edelweiss Tokio ICONS award for Best Projects Category 			

Impact metrics are cumulative till Sep 22

32 **Active Grants**

Trusted partner: EdelGive funding partners & networks



Foundations, Corporates and HNIs partner with Edelgive Platform for their philanthropic allocation

Safe Harbour

DISCLAIMER :

This presentation and the discussion may contain certain words or phrases that are forward - looking statements, which are tentative, based on current expectations of the management of Edelweiss Financial Services Ltd. or any of its subsidiaries and associate companies ("Edelweiss"). Actual results may vary from the forward-looking statements contained in this presentations due to various risks and uncertainties. These risks and uncertainties include the effect of economic and political conditions in India and outside India, volatility in interest rates and in the securities market, new regulations and Government policies that may impact the businesses of Edelweiss as well as the ability to implement its strategy. The information contained herein is as of the date referenced and Edelweiss does not undertake any obligation to update these statements. Edelweiss has obtained all market data and other information from sources believed to be reliable or are its internal estimates unless otherwise stated, although its accuracy or completeness can not be guaranteed. Some part of the presentation relating to business wise financial performance, ex-insurance numbers, balance sheet, asset books of Edelweiss and industry data herein is reclassified/regrouped based on Management estimates and may not directly correspond to published data. The numbers have also been regrouped/reclassified wherever necessary. FY18, FY19, FY20, FY21, FY22, FY23 Numbers are as per IndAS. All information in this presentation has been prepared solely by the company and has not been independently verified by anyone else.

This presentation is for information purposes only and does not constitute an offer or recommendation to buy or sell any securities of Edelweiss. This presentation also does not constitute an offer or recommendation to buy or sell any financial products offered by Edelweiss. Any action taken by you on the basis of the information contained herein is your responsibility alone and Edelweiss or its directors or employees will not be liable in any manner for the consequences of such action taken by you. Edelweiss and/or its directors and/or its employees may have interests or positions, financial or otherwise, in the securities mentioned in this presentation.

Edelweiss Financial Services Limited Corporate Identity Number: L99999MH1995PLC094641 For more information, please visit <u>www.edelweissfin.com</u>

Safe Harbour

Slide 4:	Net worth includes MI, investment in CCD by CDPQ of INR 866 Cr and excludes EWM, Ex-Insurance PAT is post MI
Slide 4:	BVPS considers potential stake dilution from convertible instruments in NBFC
Slide 4,16,18,20:	Available Liquidity is calculated as on balance sheet date and includes high quality liquid assets and LAS book. Numbers are
	based on management estimates and rounded off to nearest 100; It includes EWM liquidity
Slide 4,13:	Customer Assets are rounded off to nearest 100 and includes EWM AuA
Slide 5,30,31,32:	NBFC equity includes investment in CCD by CDPQ of INR 866 Cr
Slide 5,6,7,8,9,11,18,26,36,40,41,42:	EAAA numbers represent business performance numbers of Edelweiss Alternative Asset Advisors Ltd, Edelweiss Alternative Asset Advisors Pte. Ltd, Sekura India Management Ltd and Edelweiss Real Assets Managers Ltd
Slide 5,8,18,53,54:	WM numbers represent consolidated numbers of 4 key entities – Nuvama Wealth Management Ltd, Nuvama Wealth and
	Investment Limited, , Edelweiss Custodial Services Ltd, Nuvama Wealth Finance Ltd and 7 other entities
Slide 7:	EFSL ex-insurance PAT is post-MI, PATs for businesses are pre-MI
Slide 7,19,18,30:	Credit numbers are for ECLF, ERFL and EHFL entities
Slide 9,32,34:	AUM, Loan Book, GNPA and NNPA for Sep 21 have been restated to include group loans for an effective like to like comparison
Slide 10,50:	Source for industry data - GI Council segment wise report
Slide 13,47:	Customer reach includes individuals covered under Group Insurance policies for LI and customer serviced since inception for GI
Slide 16,17,31,33,41:	Net D/E is calculated as (Net Debt + LAS book + Available Bank Lines) / Equity. Sep 20 numbers have been restated an effective
	like to like comparison. Numbers rounded off to nearest 10
Slide 16,17,18:	Debt includes accrued interest, liabilities on market linked debentures and excludes CBLO, CDPQ CCD and securitisation liabilities
Slide 21:	Numbers are based on management estimates and 3 years+ liabilities exclude Equity; Assets and Liabilities do not include insurance business. Numbers rounded to nearest 100
Slide 22,31:	NBFC capital adequacy is calculated by combining Tier I & II capital and RWA of ECLF and ERFL entities
Slide 26,30, 36,37,38,39,40,41,42,44,45	AUM, net new money, clients, retail folios, MF Equity AUM, capital employed & recoveries are rounded off to nearest 100
Slide 28:	ECLF Loan Assets includes gross loan book and SR Investments
Slide 30,31,33:	AUM includes gross loan book, SR investments and assigned book.
Slide 32,34:	Credit Assets includes gross loan book and SR investments
Slide 47,48,50:	AUM, clients, Policies issued rounder off to nearest 100, customer reach rounded off to nearest lakh
Slide 48:	AUM represents Total AUM including Shareholders and all Policyholders fund is calculated in accordance with IGAAP
Slide 48:	13th Month Persistency is on premium basis for Individual (Regular Premium+ Limited Payment Premium). Persistency figures corresponds to policies issued in Sep 2020 to Aug 2021
Slide 53,54:	AUA, loan book, net new money, clients are rounded off to nearest 100
Slide 57:	Key institutional shareholders: Holding of known affiliates have been clubbed together for the purpose of this information 62